
GREY BLOCK





Concrete Pavers • Stone Pavers • Tiles • Garden Walls & Edging
Retaining Walls • Concrete Sleepers • Concrete Blocks • Wall Cladding

GREY BLOCK



FEATURES

- Durable concrete masonry block
- Light in weight and easy to install
- Fire and acoustic rated blocks
- Load bearing concrete blocks
- Can be painted or rendered over


SUITABLE FOR

- Brick walls for residential homes
- Car parks and shed walls
- Retaining walls, garden walls and fences
- Multi-residential, commercial and industrial walls

Specifications	Size (w x h x d)	No. per m²	Weight per unit	Units per pallet
Half Block	190 x 190 x 190mm	N/A	9.0kg	150
Full Block	390 x 190 x 190mm	13.5	15.3kg	90

COLOUR RANGE*





*Colours are an indication only. Always sight physical product colour samples before purchase.



www.australianpaving.com.au

1800 191 131



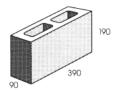
(f) (iii) australianpavingcentre

GREY BLOCK SIZES

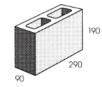


100 mm SERIES

90mm Thick Walls



10.01 Hollow - full length



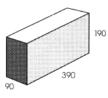
10.02 Hollow - three quarter



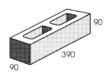
10.03 Hollow - half



10.04 Solid - quarter



10.31 Solid - full length

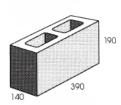


10.71 Hollow - half high

150 mm SERIES

140mm Thick Walls

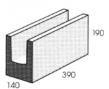
fcu15



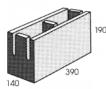
15.01 Hollow - full length



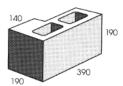
15.02 Hollow - three quarter



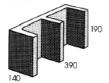
15.12 Lintel



15.20 Knock-out bond beam



15.25 Hollow - corner return



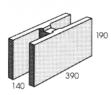
15.45 Clean-out stretcher



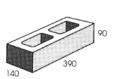
15.41 Closed end



15.43 Closed end - half



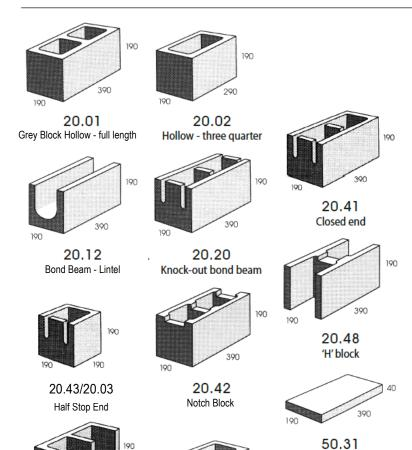
15.48 'H' block



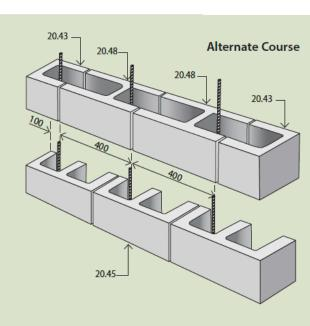
15.71 Hollow - half high

GREY BLOCK SIZES

200 mm SERIES



190mm Thick Walls



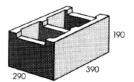
200 clean out course and starter bar set out



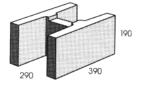
300 mm SERIES

20.45

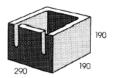
Clean-out stretcher



30.42 Top groove



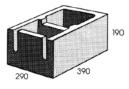
30.48 'H' block



20.71

Half high

20.02/30.43 Hollow - half/ Closed end - half

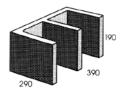


30.41 Closed end



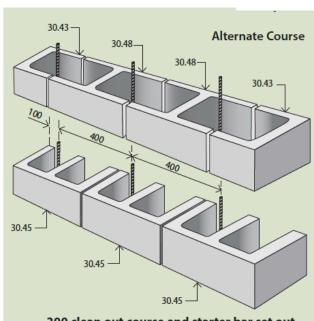
Grey Block Cap

30.04 (10.02) Hollow - quarter



30.45 Clean-out stretcher

290mm Thick Walls



300 clean out course and starter bar set out